

### **Product Specifications**

Name: Wireless Mini Dimmer

Model: LCQ-MINIDIMMER-1CH-LV (6A-1)



### I. Summarization

This controller adopts the advanced micro control unit, with 433MHz wireless signal to do the controlling. It is used for controlling a variety of lamp whose source of light is LED. For instance, point source of light, flexible light strip, wall washer lamp, glass curtain wall light and so on. It has many advantages such as low price, easy connection, simplicity to use and others, etc. According to the customers' needs, it can realize ten levels brightness adjustment, eight monochromatic dynamic models, and also can realize quick flash, breathing, fadein dimming, strobe, flicker and other kinds of model, with ten levels speed adjustment, large speed span. It is easy to take, simple to use, etc.

### II.Technical parameters

Working temperature: -20-60<sup>°</sup>C

• Supply voltage: DC5-24V

Output: 1 channel

• Connection mode: common anode

Controller dimension: L35.0 × W15.0 × H4.5mm
Remoter dimension: L85.9 × W39.6 × H6.9mm

• Packing size: L123.0 x W90.0 x H13.0mm

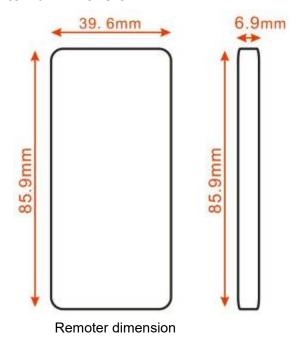
• Static power: <0.5W


ADD: San He Tan Ind.Area, Yuhuan county,Zhejiang province,PRC <a href="mailto:sunbowelc@163.com">sunbowelc@163.com</a> sales@sunbow.top



- Output current: <6A
- Output power: 5V<30W, 12V < 72W, 24V <144W

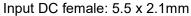
### **III. External Dimension**





IV. Interface Specification







Output DC male: 5.5 x 2.1mm



### V. Direction for use

A. Match code operating instructions:

Power on controller in 3 seconds, press key can match code, the load light will flash 3 times when match code successfully, it only can match the code 1 time before power off. If you need match code again that need to power off and than power on. This controller has power-fail memory.

### B. Remote instructions:

This remote has 11 buttons:



Turn on/off key.



Switch to static color mode from dynamic mode.





Switch to static color mode from dynamic mode, and change the brightness

forward/reverse direction, it has 10 levels.



Press this key will switch to static mode brightness 100%.



Press this key will switch to static mode brightness 50%.



Press this key will switch to static mode brightness 25%.





Switch to dynamic mode from static color mode, and change the dynamic mode

forward/reverse direction.





Switch to dynamic mode from static color mode, and change the speed forward/reverse direction, it has 10 levels.

### C. Modes table

1	Quick flash	5	Half stroboflash
2	Breathing mode	6	Two-thirds stroboflash
3	Fading bright and fading out	7	A third stroboflash
4	Fading bright and fading dark	8	Flash



### **VI. Typical Applications**

